THIS DRAWING CONTAINS INFORMATION PROPRIETARY TO RF INDUSTRIES,
ANY UNAUTHORIZED USE OF THIS DRAWING IS EXPRESSLY PROHIBITED
WITHOUT WRITTEN PERMISSION FROM RF INDUSTRIES.
ANY VIOLATION IS PUNISHABLE UNDER U.S. COPYRIGHT LAWS.

PART NO. 15XX–OL

REV	DESCRIPTION	DWN	DATE	APPR
–	ENGINEERING RELEASE	FLH	06/24/10	F.H.

GE 11 PIN

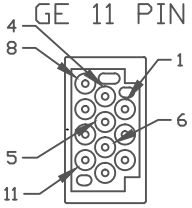

PN'S 3506; 3516

POS	COLOR	PIN
LA	BLK	4
LL	RED	8
C	ORG	6
RL	GRN	5
RA	WHT	1
SHEILD		11

AAMI 6 PIN

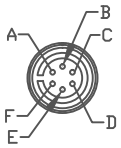

PN'S 3540; 3551

POS	COLOR	PIN
LA	BLK	B
LL	RED	C
C	ORG	D
RL	GRN	E
RA	WHT	A
SHEILD		F

SPACELABS 8 PIN

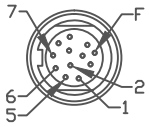

PN 3585

POS	COLOR	PIN
LA	BLK	7
LL	RED	6
C	ORG	5
RL	GRN	2
RA	WHT	1
SHEILD		F

PHILLIPS 17 PIN

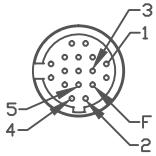

PN'S 3596

POS	COLOR	PIN
LA	BLK	1
LL	RED	2
C	ORG	3
RL	GRN	4
RA	WHT	5
SHEILD		F

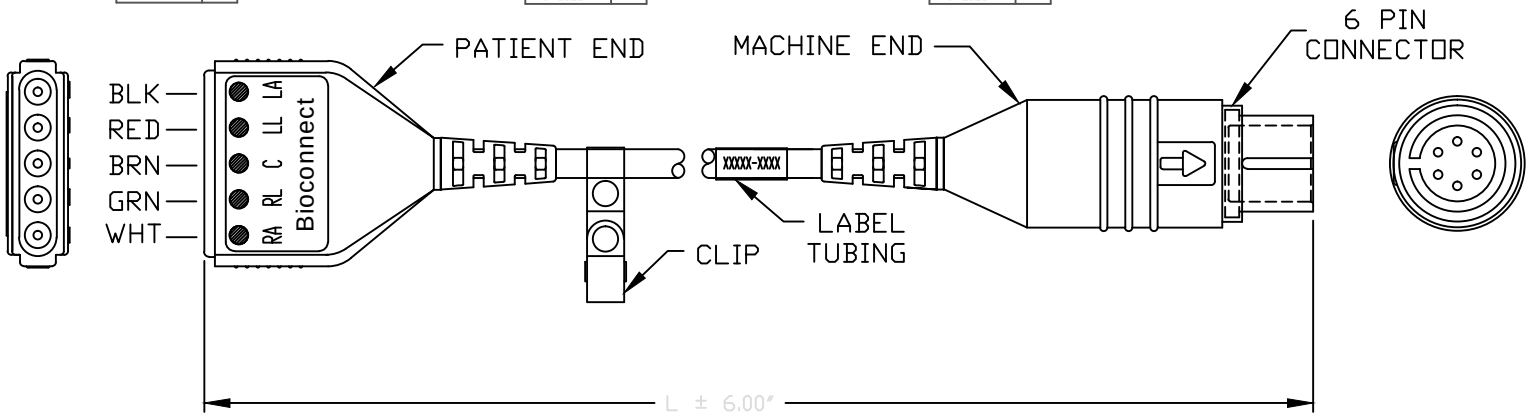

#	DESCRIPTION	QTY
1		
2		
3		
4		
5		
6		
7		
8		
9		
10		
11		
12		
13		
14		

APPROVALS	DATE
DRAWN F HENRY	06/24/10
CHECKED	
ORJ DRAWN F. HENRY	06/24/10

UNLESS OTHERWISE SPECIFIED:

1. COILED CABLE AND PACKAGE INSERT TO BE PLACED IN PLASTIC BAG

DIMENSIONS ARE IN INCHES
UNLESS OTHERWISE NOTED
TOLERANCES ARE:
.XXX±.005
.XX±.010
.X±.020

Bioconnect
Division of RF Industries
7610 MIRAMAR RD
SAN DIEGO, CA 92
(858) 549–6340
(858) 549–6345 F

ASSY, UNSHIELDED CABLE ALL CONNECTORS

SIZE	DWG NO.	REV
A	15XX–OL	-

SCALE: NTS | CAD FILE OUTLINE | SHEET 1 O